SERVICE DELIVERY PLAN 2022-23:

April to June 2022

INDEX

Total emergency calls
Total incidents
Total fires
Primary fires
Secondary fires
Special services
False alarms
Attendance standard
Sickness absence
Carbon output

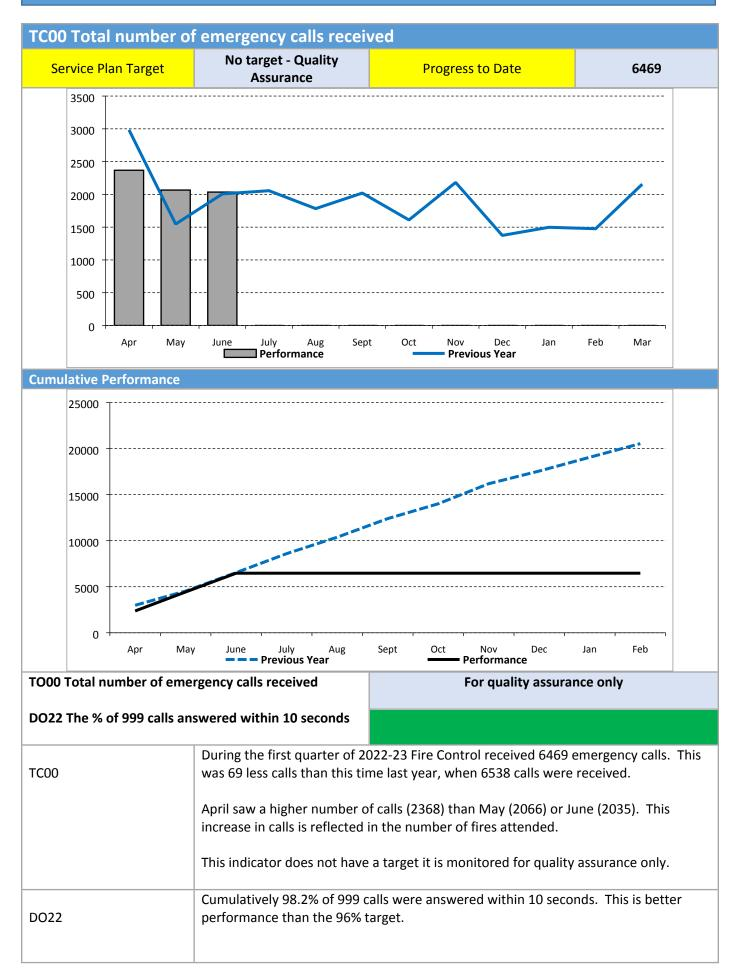
Objective:

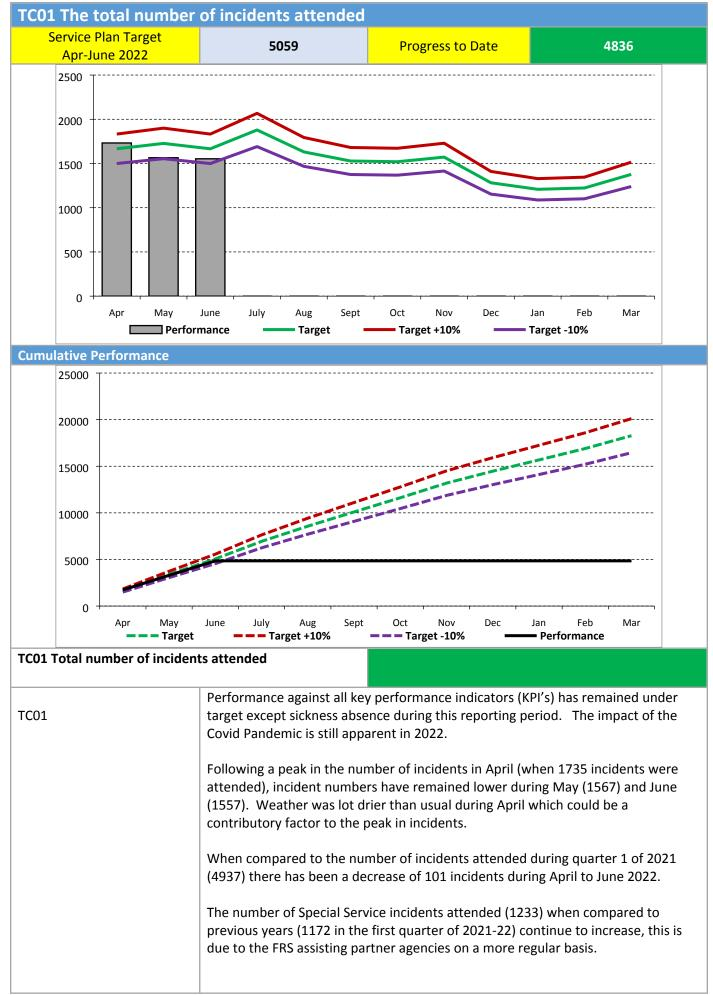
Good performance is reflected on the top bar of each indicator graph. We use Red, Amber, and Green to indicate how each indicator is performing. Amber reflects an indicator is within 10% of target.

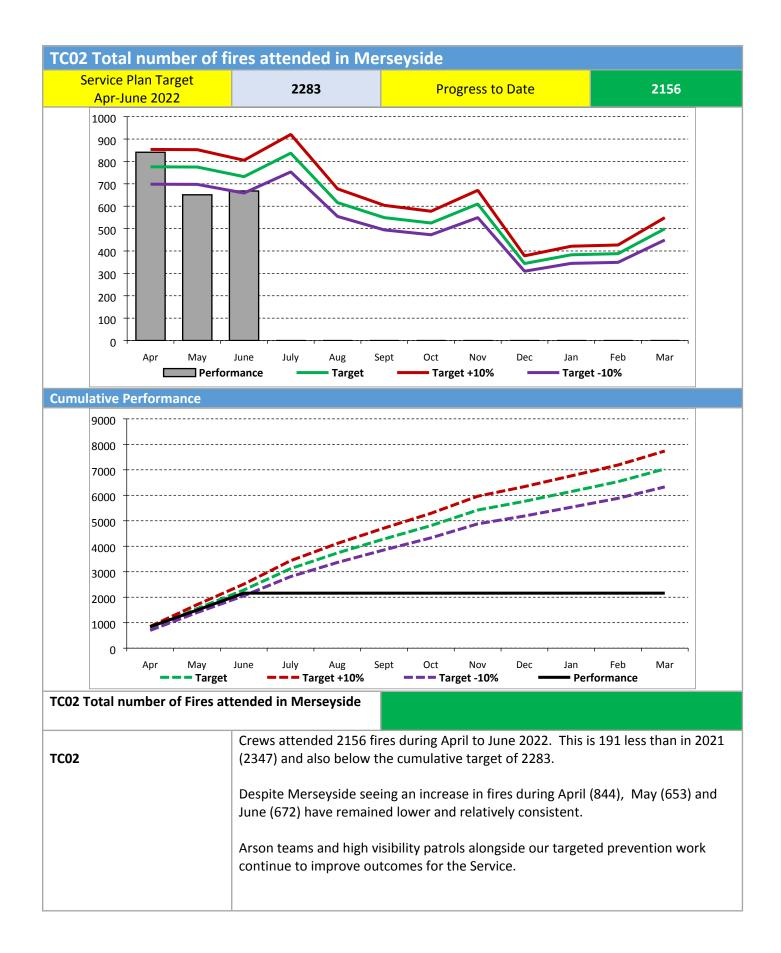


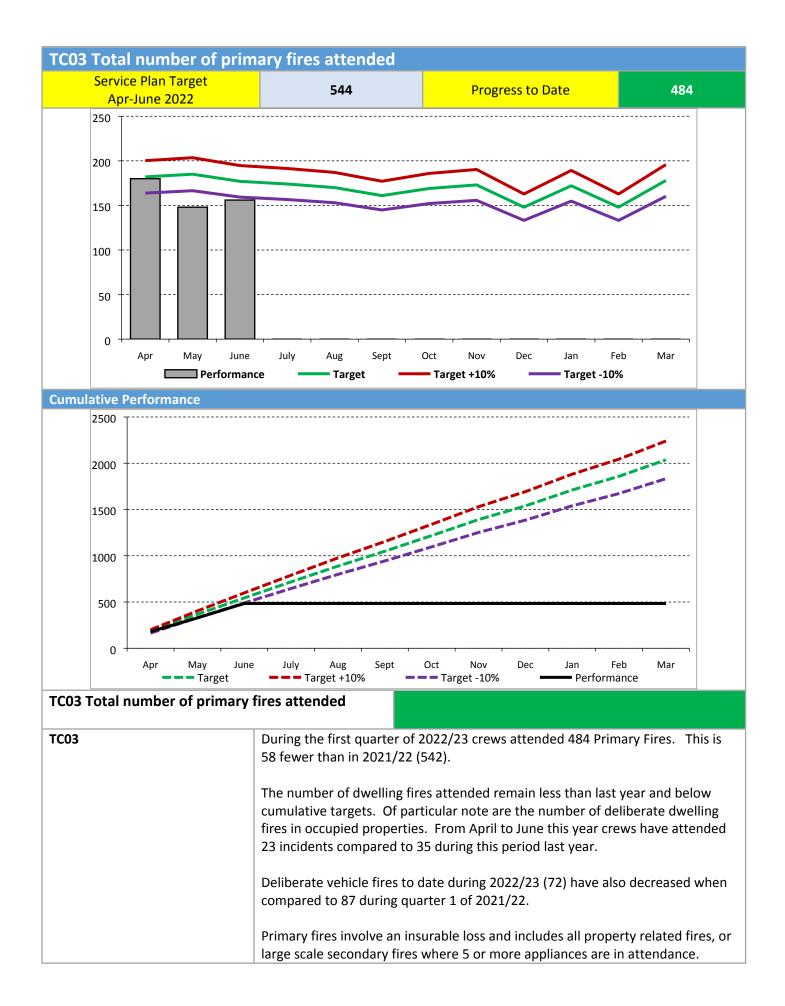
MERSEYSIDE FIRE & RESCUE SERVICE

BENCHMARK INDICATORS



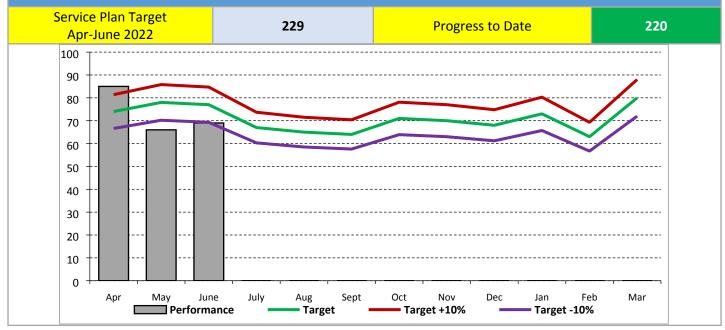


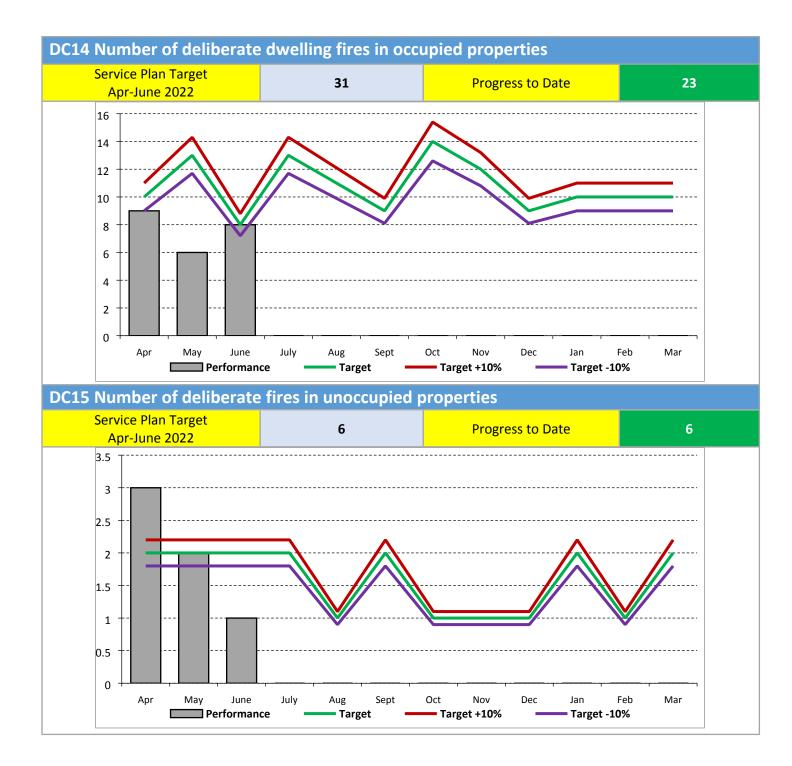


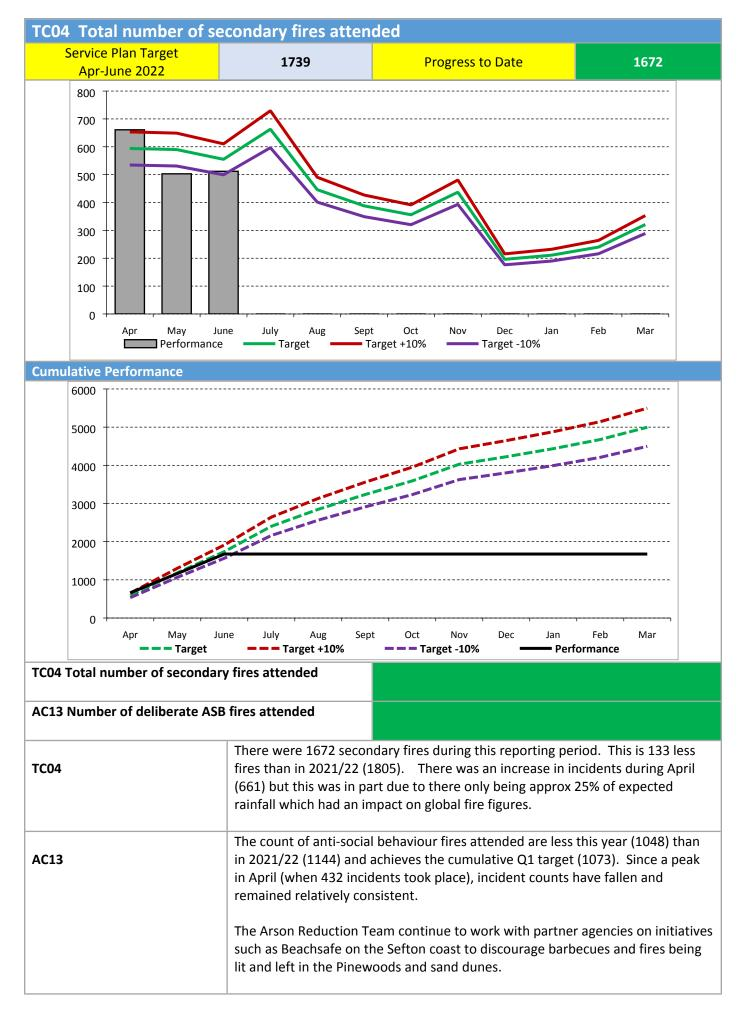


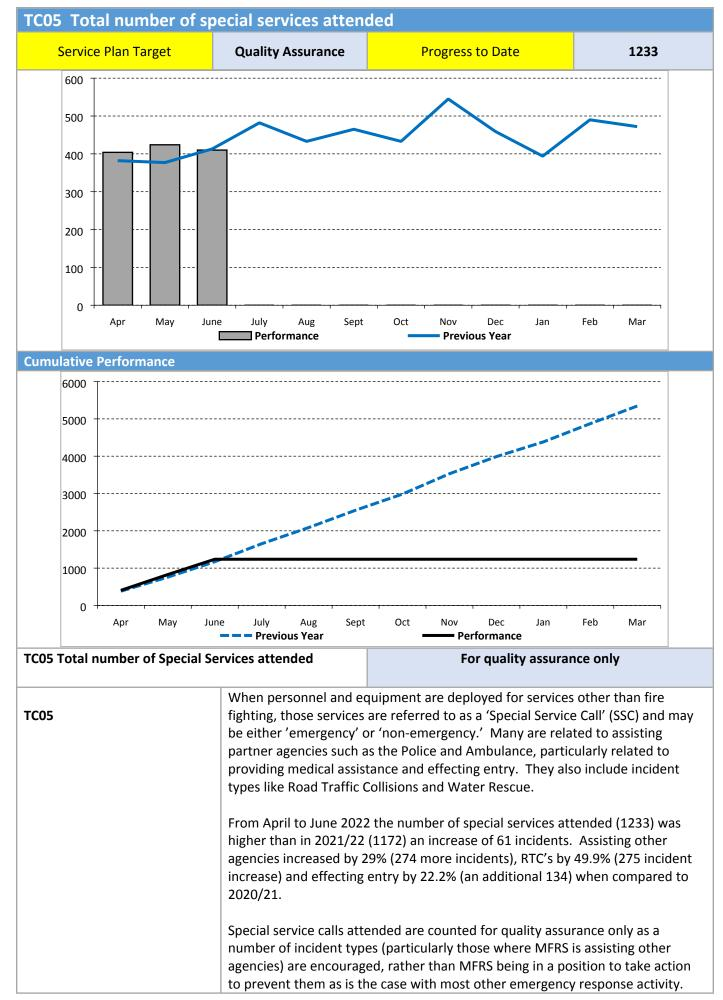
DC11	Number of acc	idental dwelling fires	
	Number of accidental dwelling fires		
	Number of fatalities in accidental dwelling fires		
	Number of injuries in accidental dwelling fires		
DC14	Number of deliberate dwelling fires in occupied properties		
DC15	Number of deliberate dwelling fires in unoccupied properties		
DC16	Number of deaths occurring in deliberate dwelling fires		
DC17	Number of inju	Iries occurring in deliberate dwelling fires	
		COMMENTARY:	
DC11	Accidental dwelling fires during 2022/23 at 220 are lower than the cumulative target for quarter 1 (229). This performance is lower than 2021/22, when crews had attended 238 accidental dwelling fires.		
DC12		There has sadly been 1 fatality in an accidental dwelling fire to date. The Coroners verdict is awaited to confirm the cause of death.	
DC13		There have been 11 injuries in Accidental Dwelling Fires. This is considerably under the cumulative target of 24.	
DC14	Deliberate dwelling fires in occupied property (23) is below the cumulative target (31) ar there have been 12 fewer incidents than in 2021/22 (35).		
DC15		Deliberate fires in unoccupied properties (6) is less than at June 2021 when 9 incidents were attended.	
DC16 D	DC17	There have been no fatalities in the deliberate dwelling fires and 1 injury to date.	

DC11 Number of accidental fires in dwellings









RC11	The number of Road Traffic Collisions attended (195) is lower than last year (203). Each month has been consistent with 65 incidents in April, 65 in May and 66 in June.
RC12	There have been no fatalities in RTC's attended by MFRS and 78 injuries less
RC13	than this period in 2021/22 when there had been 8 fatalities and 83 injuries.
RC15	Police 'Killed and Seriously Injured' data around the 16-24 year old age group MTRS Prevention teams target also shows a reduction (15 incidents attended) on 2021/22 data (21)
RC24	Water rescues are also included in Special Service calls and this type of incident has reduced from 10 in the first quarter of 2021 to 4 this year. This incident type includes rescues from floods, rivers including the Mersey, park lakes and ponds. As with road traffic collisions, arson and antisocial behaviour, the community safety team takes action with partners to reduce these types of incident.

